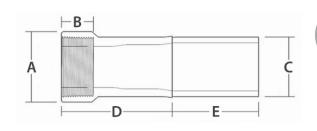


# TEGRITY Standard Female NPT Transition Fitting Specification & Dimension Sheet













Integrity Fusion Products offers a full line of Standard ANSI/ASME B1.20.1 NPT (male MPT or Female FPT), Epoxy Coated Carbon ASTM A53/API-5 Steel, and ASTM A249 or ASTM A269 304 Stainless Steel or 316 Stainless Steel HDPE Transition Fittings that are AWWA C116-01 & C213-01 compliant. Integrity Fusion Products Standard Transition Fittings provide a robust mechanical joint built around an internally machined and beveled groove design, allowing it to operate at the MAOP (maximum allowable operating pressure) of the inserted HDPE pipes SDR. Integrity Fusion Products Standard Transition Fittings are designed to provide complete, unobstructed HDPE coverage through the ID of the transition collar for total corrosion protection, providing you with a piggable seal plus a pipe restraint rating equivalent to the expected thermal stresses that occur in a pipeline. Integrity Fusion Standard Transition Fittings meet or exceed the ASTM D2513 Category 3 mechanical joint requirements (this fitting CANNOT be used in natural gas applications) and are manufactured in a variety of nominal pipe sizes and SDR's. Integrity Fusion Products Standard Transition Fittings are manufactured and tested to meet the requirements of ASTM D3261, ASTM 1598, ASTM 1599, ANSI/AWWA C901, C906, and NSF/ANSI/ CAN-61, and NSF/ANSI-372 (where applicable), for use with outside diameter-controlled pipe and fittings conforming to ASTM D2513, ASTM D3035, and ASTM F-714. Integrity Fusion Products Standard Transition Fittings can be heat fused to any manufacturers' PE pipe, molded fittings, or fabricated fittings manufactured from material made from PE3408 / PE4710 / PE100 resin that complies to ASTM D3350. Integrity Fusion Products Standard Transition Fittings are also available in a Standard Cut Groove design.

**Steel to HDPE Transition Fittings** manufactured by Integrity Fusion Products, are all-purpose, steel to HDPE mechanical transition fittings that are designed and manufactured for use in applications that include, but are not limited to:

- Oil and gas production
- Municipal potable water distribution and service lines
- Saltwater Disposal
- Irrigation
- Mining
- Geothermal

- Dredging
- Wastewater conveyance
- Process Lines
- Industrial piping applications

Phone: 770.632.7530

Toll Free: 888.770.6330

www.integrityFusion.com

- Landfill
- Telecom Conduit

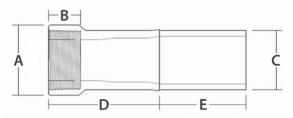
NOTE: When installing the standard transition fitting, the installer should always use pipe joint sealant or Teflon tape on the threads. First, hand tighten the transition fitting and then use two (2) strap wrenches to tighten the transition fitting the rest of the way. DO NOT USE PIPE WRENCHES (only use strap wrenches). Pipe wrenches can deform the transition sleeve and result in compromising the seal created between the tightly pressed pipe and internally machined and beveled grooves creating a potential leak path. Over tightening may also damage the transition collar a cause ovality or damage. Always pressure test for leaks before backfilling. Backfill and compact carefully around transition and service line to prevent ground shifts which could damage the valve and/or transition fitting.

(Rev. 10282024-A)



# Standard Female NPT Transition Fitting Specification & Dimension Sheet













#### Female (FIPT) NPT Transitions

SDR 11 (standard dimension ratio)

200 PSI (MAOP @ 73.4°F)

2001 51 (MAOI @ 75:4 1)								
Nominal Size	Transition Collar Epoxy or Stainless	<b>A</b> Thread Diamete r[in.]	B Thread Length [in.]	<b>C</b> HDPE Pipe OD [in.]	D Steel Collar Length [in.]	E Exposed HDPE Length[in.]	Weight [lbs.]	Item Code
34" IPS	Ероху	1.240	0.70	1.050	2.20	5.80		400502
	304 Stainless	1.240	0.70	1.050	2.20	5.80		400500
	316 Stainless	1.240	0.70	1.050	2.20	5.80		400501
1" IPS	Ероху	1.485	0.91	1.315	2.60	5.40		400507
	304 Stainless	1.485	0.91	1.315	2.60	5.40		400503
	316 Stainless	1.485	0.91	1.315	2.60	5.40		400505
1 ¼" IPS	Ероху	1.900	0.89	1.660	3.40	4.60		400513
	304 Stainless	1.900	0.89	1.660	3.40	4.60		400509
	316 Stainless	1.900	0.89	1.660	3.40	4.60		400511
	Ероху	2.250	0.85	1.900	3.40	4.60		400516
1 1/2" IPS	304 Stainless	2.250	0.85	1.900	3.40	4.60		400515
	316 Stainless	2.250	0.85	1.900	3.40	4.60		400615
	Ероху	2.750	1.00	2.375	3.40	4.60		400523
2" IPS	304 Stainless	2.750	1.00	2.375	3.40	4.60		400517
	316 Stainless	2.750	1.00	2.375	3.40	4.60		400520
3" IPS	Ероху	4.144	1.62	3.500	4.38	3.62		400532
	304 Stainless	4.144	1.62	3.500	4.38	3.62		400526
	316 Stainless	4.144	1.62	3.500	4.38	3.62		400529
4" IPS	Ероху	5.160	1.88	4.500	4.62	7.38		400541
	304 Stainless	5.160	1.88	4.500	4.62	7.38		400535
	316 Stainless	5.160	1.88	4.500	4.62	7.38		400538

NOTE: When installing the standard transition fitting, the installer should always use pipe joint sealant or Teflon tape on the threads. First, hand tighten the transition fitting and then use two (2) strap wrenches to tighten the transition fitting the rest of the way. DO NOT USE PIPE WRENCHES (only use strap wrenches). Pipe wrenches can deform the transition sleeve and result in compromising the seal created between the tightly pressed pipe and internally machined and beveled grooves creating a potential leak path. Over tightening may also damage the transition collar a cause ovality or damage. Always pressure test for leaks before backfilling. Backfill and compact carefully around transition and service line to prevent ground shifts which could damage the valve and/or transition fitting.



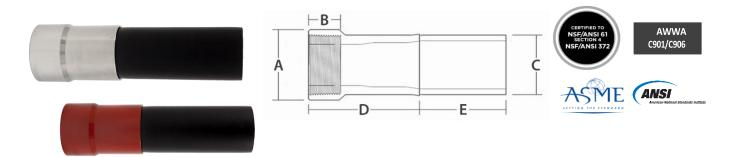
Phone: 770.632.7530

Toll Free: 888.770.6330

www.integrityFusion.com



# **TEGRITY** Standard Female NPT Transition Fitting Specification & Dimension Sheet



#### Female (FIPT) NPT Transitions

SDR 9 (standard dimension ratio)

255 PSI (MAOP @ 73.4°F)

255151(111101)								
Nominal Size	Transition Collar Epoxy or Stainless	<b>A</b> Thread Diamete r [in.]	B Thread Length [in.]	<b>C</b> HDPE Pipe OD [in.]	D Steel Collar Length [in.]	E Exposed HDPE Length [in.]	Weight [lbs.]	Item Code
1" IPS	Ероху	1.485	0.91	1.315	2.60	5.40		400508
	304 Stainless	1.485	0.91	1.315	2.60	5.40		400504
	316 Stainless	1.485	0.91	1.315	2.60	5.40		400506
1 1⁄4″ IPS	Ероху	1.900	0.89	1.660	3.40	4.60		400514
	304 Stainless	1.900	0.89	1.660	3.40	4.60		400510
	316 Stainless	1.900	0.89	1.660	3.40	4.60		400512
2" IPS	Ероху	2.750	1.00	2.375	3.40	4.60		400525
	304 Stainless	2.750	1.00	2.375	3.40	4.60		400519
	316 Stainless	2.750	1.00	2.375	3.40	4.60		400522
3" IPS	Ероху	4.144	1.62	3.500	4.38	3.62		400534
	304 Stainless	4.144	1.62	3.500	4.38	3.62		400528
	316 Stainless	4.144	1.62	3.500	4.38	3.62		400531
4" IPS	Ероху	5.160	1.88	4.500	4.62	7.38		400543
	304 Stainless	5.160	1.88	4.500	4.62	7.38		400537
	316 Stainless	5.160	1.88	4.500	4.62	7.38		400540

#### Female (FIPT) NPT Transitions

SDR 7 (standard dimension ratio)

355 PSI (MAOP @ 73.4°F)

Phone: 770.632.7530

Toll Free: 888.770.6330

www.integrityFusion.com

Solity (Standard difficultion)								(1111101 @ 75.11)
Nominal Size	Transition Collar Epoxy or Stainless	A Thread Diamete r [in.]	B Thread Length [in.]	C HDPE Pipe OD [in.]	D Steel Collar Length [in.]	E Exposed HDPE Length [in.]	Weight [lbs.]	Item Code
1" IPS	Ероху	1.485	0.91	1.315	2.60	5.40		400642
	304 Stainless	1.485	0.91	1.315	2.60	5.40		400640
	316 Stainless	1.485	0.91	1.315	2.60	5.40		400641
1 ¼" IPS	Ероху	1.900	0.89	1.660	3.40	4.60		400645
	304 Stainless	1.900	0.89	1.660	3.40	4.60		400643
	316 Stainless	1.900	0.89	1.660	3.40	4.60		400644
2" IPS	Ероху	2.750	1.00	2.375	3.40	4.60		400524
	304 Stainless	2.750	1.00	2.375	3.40	4.60		400518
	316 Stainless	2.750	1.00	2.375	3.40	4.60		400521
3" IPS	Ероху	4.144	1.62	3.500	4.38	3.62		400533
	304 Stainless	4.144	1.62	3.500	4.38	3.62		400527
	316 Stainless	4.144	1.62	3.500	4.38	3.62		400530
4" IPS	Ероху	5.160	1.88	4.500	4.62	7.38		400542
	304 Stainless	5.160	1.88	4.500	4.62	7.38		400536
	316 Stainless	5.160	1.88	4.500	4.62	7.38		400539